


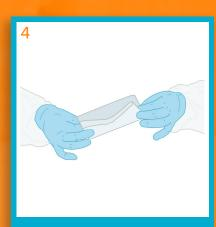
Hold the wipe in mid-air. Take the wipe by its edges and fold it in half. The wipe should not be placed on any surface during this folding action



Fold the wipe in half again, creating four cleaning faces - two outside and two inside




Wipe in one direction with slightly overlapping strokes from the cleanest areas to the dirtiest areas, lifting the wipe at the end of each stroke




Each face of the wipe will be used for one straight stroke. Turn the wipe over and make a second stroke



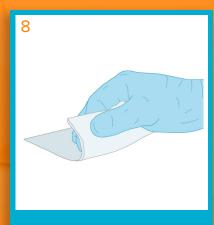
Refold the wipe as shown in step 2 to enclose the two contaminated faces and expose the two clean faces. Repeat step 3 & 4 using the two clean faces



The wipe may be completely unfolded, reversed, and refolded beginning at step 1 to enclose the contaminated faces and expose the four remaining clean faces



Once all 8 sides have been contaminated, dispose of the wipe according to site protocol



Continue with a new clean wipe, following all prior steps until the full surface area is clean